PRO TOOLS AUDIO AGGREGATION SETUP





Highlight "Pro Tools Aggregate I/O"
Select the interfaces to use for this session.
Deselect the interfaces you do not want active
Deselect "drift" (termed "resample" in earlier OS X)
Note: greyed out interfaces are not available

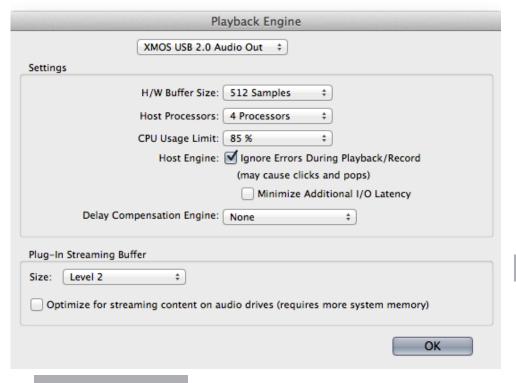


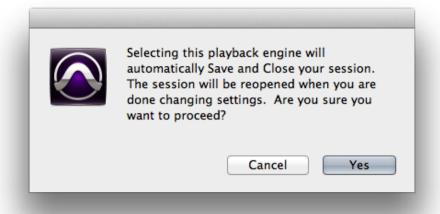
Open up the Pro Tools session

This can be located using spotlight or navigated to via >>Applications>>Avid>>Pro Tools>>Pro Tools

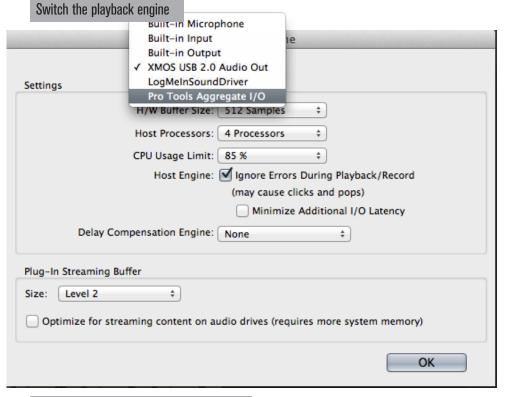
Setup	Window	Marketplace	Help
Hardware			
Playback Engine			
Disk Allocation			
Peripherals			
I/O			
Video Sync Offset			
Sessi	on		% 2)
Current Feet+Frames Position			
Current Timecode Position			
External Timecode Offset			
MIDI			•
Conn	ect to		•
Click	/Countoff		
Prefe	rences		

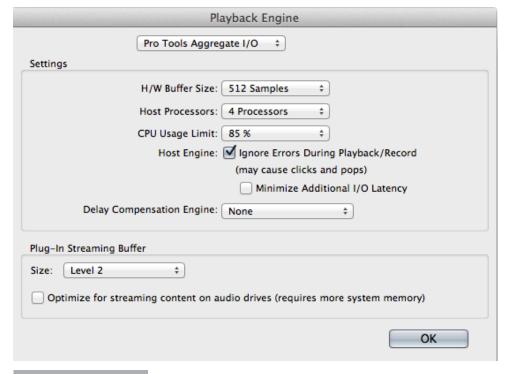
Click on "Setup" From the dropdown menu, select "Playback Engine"





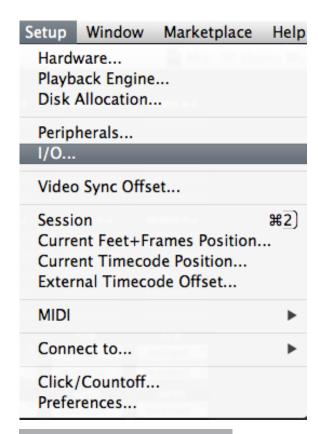
Select "Yes" to Save and Close your session.



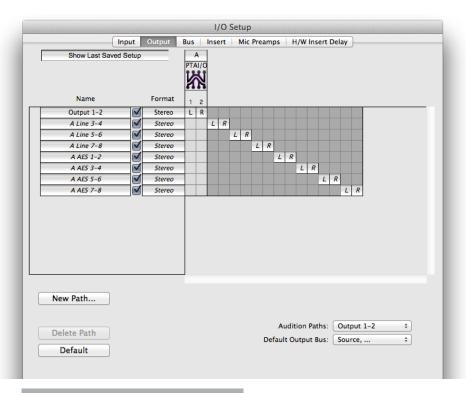


Select "OK" to proceed

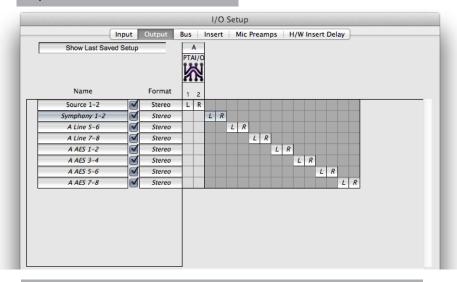
From Default to "Pro Tools Aggregate I/O"



Click on "Setup"
From the dropdown menu, select "I/O"

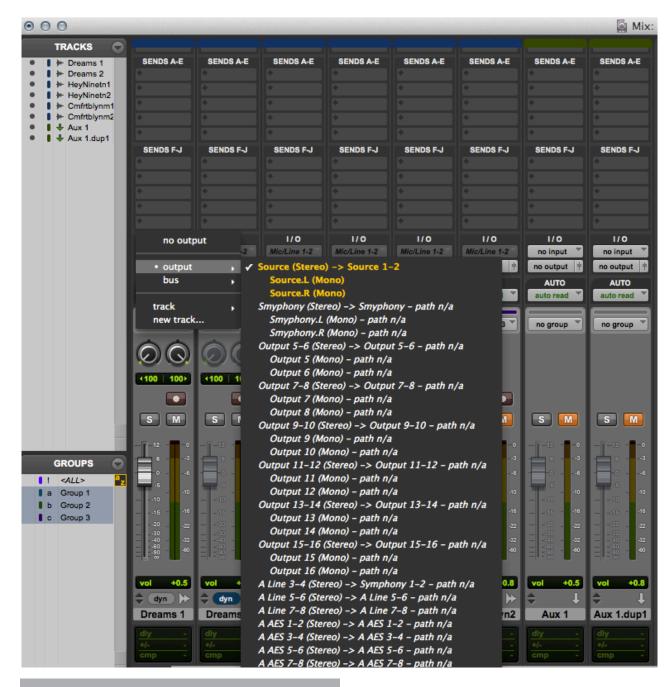


Select "Default" to reset the Output paths. Repeat for "Bus" and "Insert" as well.



Double click on the "Names" to relabel them.

Otherwise there may be multiple duplicated listings (i.e. "1-2" listed 2 times).



 $\label{propriate} \textbf{Assign your tracks to the appropriate input and output devices.}$